

Webinar 1: Introduction and SNAP Overview

September 17, 2014





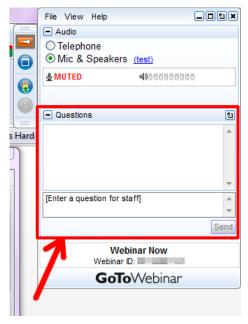


Software/Webinar Logistics

To Call into the Webinar

	Webcam	5
	- Audio	
	Telephone	Edit
)	Dial: +1 (415) 655-0069 Access Code: 687-831-916 Audio PIN: 57	
IJ	If you're already on the call, press #57# now.	
L	(and additional numbers)	
		_
	Dashboard	5
	Dashboard Attendees: 1 out of 1001	
		51 51
	Attendees: 1 out of 1001	5
	Attendees: 1 out of 1001 Pols (0/0)	51 51
	Attendees: 1 out of 1001 Pols (0/0) Questions	5) 5) 5) 5)

• To Type your question:



Copies of the presentation will be sent around to everyone who registered.

• The presentation will be recorded.





Agenda

- Introduce Webinar Series and CBPP SNAP Team
- SNAP Overview
- Next Up in the Series





CBPP– SNAP Team

Bob Greenstein



Stacy Dean



Ty Jones





Catlin

Ed

Bolen

Catlin Nchako





Dottie Rosenbaum





What is the SNAP Academy?

- Objectives
- Series Review
- Logistics
- Partners















What is the Supplemental Nutrition Assistance Program (SNAP)?









How Does SNAP Work?

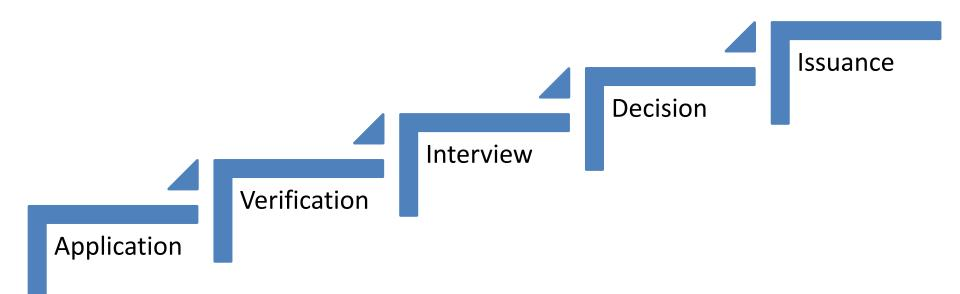








SNAP has a 5 Step Application & Enrollment Process







Two Step Process

Issuance



Application

Verification

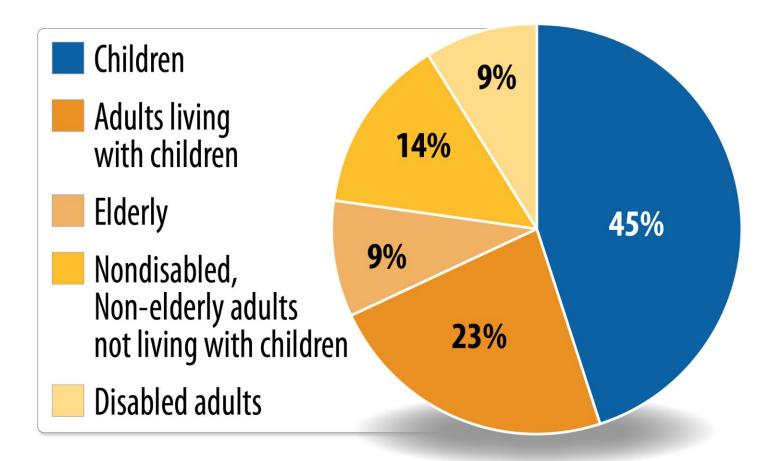
Interview

Decision





Who Participates in SNAP?



Source: CBPP analysis of data from USDA Food and Nutrition Service, FY 2012





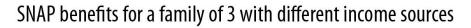
Benefit Levels

Household Size	Maximum monthly benefit October 2014 – September 2015	Average Monthly Benefit 2014
1	\$194	\$140
2	\$357	\$247
3	\$511	\$367
4	\$649	\$443
5	\$771	\$521





SNAP Lifts Family Income



Poverty line: \$1,649 **SNAP** \$396 Earnings **SNAP** \$482 \$1,155 **SNAP** \$497 SSI \$680 TANF \$406 SSI TANF **Earnings**

Treats each income source as the only income. Benefits are for FY 2014. Uses mean shelter expenses for each household. Source: CBPP analysis of FY 2012 USDA QC data, inflated for FY 2014.

Center on Budget and Policy Priorities | cbpp.org

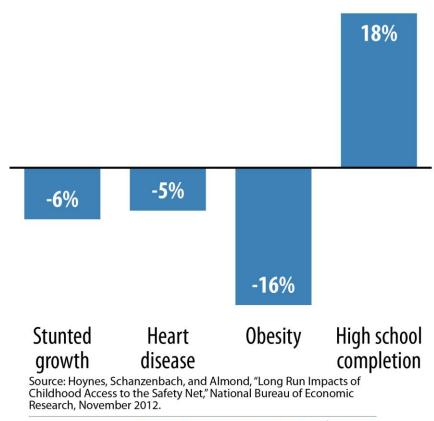




SNAP's Long-Term Impact on Individuals

Children With Access to Food Stamps Fare Better Years Later

Percentage-point change for disadvantaged children by age 19 when food stamps became available



Center on Budget and Policy Priorities | cbpp.org





SNAP within the Safety Net

Federal Safety Net Spending, 2013 **Billions of Dollars SNAP** \$82.5 21% Unemployment Compensation \$70.7 18% **EITC and Child** TANF **Care Tax Credits** \$17.1 (CTC) 4% \$79.1 20% Other income support* \$45.1 SSI 11% Housing \$56.5 Assistance 14% \$46.7 12%

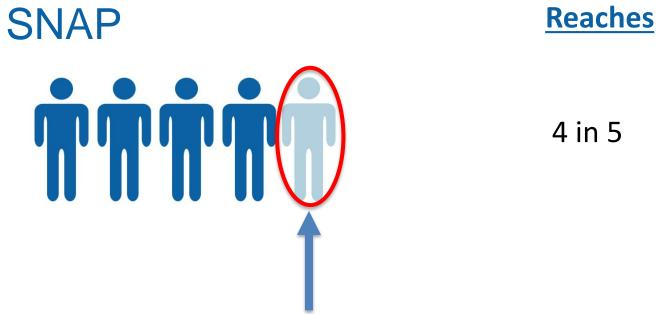
Source: Office of Management and Budget, FY 2015 Historical Tables, FY 2013 Outlays

*Other income support includes other food spending, foster care, child support enforcement, child care block grants, energy assistance, refugee assistance, and other.





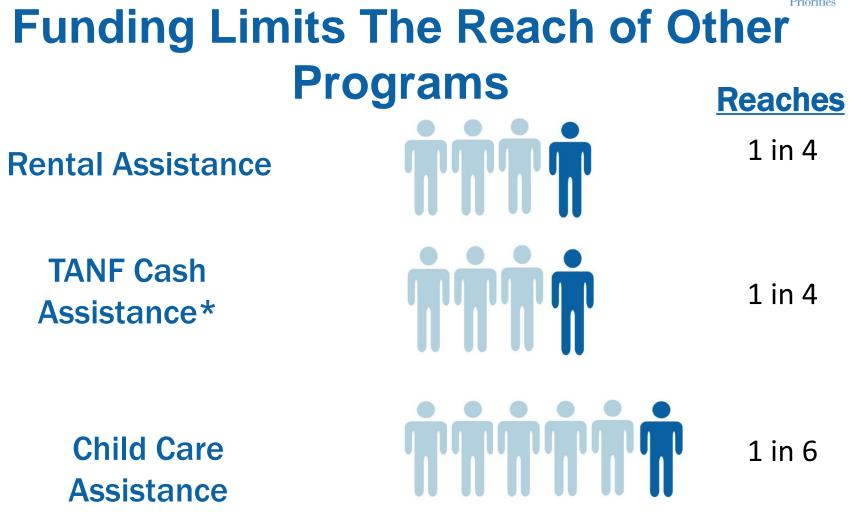
SNAP is an Entitlement



Funding is available to serve all eligibles





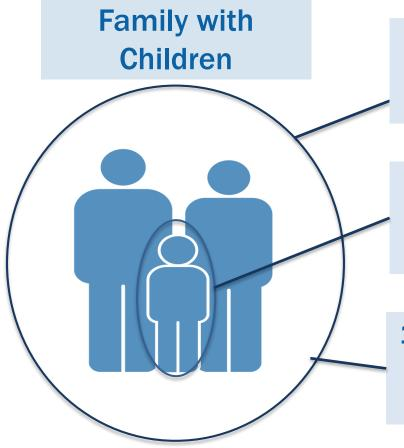


Source: CBPP analysis of the Current Population Survey, 2010. *State policy choices also limit TANF's reach to eligible people.





SNAP Confers Eligibility to Other Programs



98% of Households Eligible for Medicaid (expansion states)

100% of kids eligible for free school meals


100% of age appropriate group eligible for WIC





SNAP and Communities

\$1 in SNAP benefits generates about \$1.70 in economic activity.







CBPP Webinar Series





Planned Webinars

- Household Composition & Special Populations 10/14/14
- Budgeting and Income 11/19/14
- Deductions 12/17/14
- Applications 1/21/15
- Renewing Benefits/Recertification 2/18/15







Special Topic Webinars

- Employment & Training Demos
- Assessing Recent Caseload Decline





National Resources

CBPP Food Assistance Webpage



820 First Street NE, Suite 510 Washington, DC 20002 Tel: 202-408-1080 Fax: 202-408-1056 center@cbpp.org www.chm.org

FOR THOSE SEEKING IMMEDIATE

Individuals in most states (as well as the District of Columbia and Puerto Rico) can call 2-1-1 on any type of telephone and get

connected to someone who can help then

find out about many kinds of assistance, including emergency help with food, housing, or clothing; physical or mental

health treatment; and assistance for the

with children.

aged, people with disabilities, and families

ASSISTANCE

Updated May 6, 2014

SNAP Online: A Review of State Government SNAP Websites

All states make information regarding the Supplemental Nutrition Assistance Program (SNAP), formerly known as the Food Stamp Program, ¹including their applications, state policy manuals or regulations, and general program information, available to the public via the Internet.² The Center on Budget and Policy Priorities reviewed all the states' web pages to determine what information and services they offer regarding the Supplemental Nutrition Assistance Program.

This paper provides links to the addresses for each state's SNAP web pages and also provides an overview of the types of information and services that states provide. Those interested in expanding the services provided on their state's web page may find the overview section helpful because it highlights the various features states offer, such as benefit calculators to office locators.

Readers may access states' web page listings and addresses by using the comprehensive list at the end of the paper.

Overview of Findings

There is significant variation among states' SNAP web pages and their online services. Some states provide a simple description of the program on their agency's website. Others offer applications, benefit calculators, pre-screening tools, detailed program operation instructions for easeworkers, hown as "policy manuals," and copies of program memoranda to eligibility workers



District of Columbia Supplemental Nutrition Assistance Program

The Supplemental Nutrition Assistance Program (SNAP) is the nation's most important anti-hunger program.

Who Does SNAP Reach?

In Fiscal Year 2013, it reached:

145,000 District of Columbia residents, or 22% of the District population (1 in 4 people)
47,636,000 participants in the United States, or 15% of the total population (1 in 7 people)

DISTRICT OF COLUMBIA	more than	more than	more than
	60%	33%	16%
	of all SNAP participants are in families with children	of all SNAP participants are in families with elderly or disabled members	of all SNAP participants are in working families
NATIONALLY	more than	more than	more than
	70% of all SNAP participants are in families with children	28% of all SNAP participants are in families with elderly or disabled members	42% of all SNAP participants are in working families

Additional Resources

- The Food and Nutrition Service (FNS)
- Food Action and Research Center (FRAC)





Partner Resources

- Alameda County Community Food Bank:
 - <u>www.accfb.org</u>
- Center for Civil Justice:
 - <u>http://www.ccj-mi.org/</u>
- Hunger Free Vermont
 - <u>http://www.hungerfreevt.org/</u>
- Massachusetts Law Reform Institute
 - <u>http://mlri.org/</u>
- Ohio Association of Food Banks
 - <u>http://www.benefits.ohiofoodbanks.org/</u>





A special thanks to the funders who are making this series possible:





A Jewish Response To Hunger





CBPP's general support funders